Asian Journal of Energy Transformation and Conservation 2014 Vol. 1, No. 1, pp. 44-55 ISSN(e): 2409-4293 ISSN(p): 2412-3390 DOI: 10.18488/journal.81/2014.1.1/81.1.44.55 © 2014 Conscientia Beam. All Rights Reserved.

# THERMODYNAMIC PARAMETERS FOR SOLVATION OF NANO ZNO AND ITS DOPES IN 50% DMSO - 50% DMF (V/V) SOLUTIONS AT DIFFERENT TEMPERATURES

# E. A.Gomaa<sup>1++</sup> --- M. Kairy<sup>2</sup> --- A. Fekri<sup>3</sup> --- Y.A.Sherif<sup>4</sup>

<sup>1.3.</sup> Chemistry Department, Faculty of Science, Mansoura University, Mansoura, Egypt <sup>2</sup>Chemistry Department, Faculty of Science, University, Benha, Egypt

# ABSTRACT

The molal solubility for nano zinc oxide (ZnO), copper (2%) doped ZnO, Fe(2%) doped ZnO, Ti(2%) doped ZnO, Ag (25) doped ZnO in 50%DMF and 50% DMSO, (v/v), volume to volume were measured at 293.15, 303.15, 313.15, 323.15K.

The thermodynamic parameters, Gibbs free energy of solvation, enthalpies and entropies of solvation were evaluated for nano zinc oxide and nano zinc oxide doped from the solubility measurements. These thermodynamic parameters explain the effect of doping elements on the thermodynamic behviours of nano zinc oxide in solvation process.

**Keywords:** Thermodynamic parameters, Solvation, Gibbs free energies, Enthalpies, Entropies, Zinc oxide dopes, Mixed DMF-DMSO solvents.

# **Contribution**/ Originality

This paper uses the thermodynamic parameters for discussing the solubility behaviour because few studies is finding for nano particles solvation explanation.

# 1. INTRODUCTION

Nanoparticles have attracted much attention due to their individual features, which are unavailable in conventional macroscopic materials. Several studies have found biomedical applications for nano particles mainly as antibacterial material [1] cell imaging [2] drug delivery, and cancer therapy [2]. Also semiconductor Nanoparticles have much attention in recent years due to novel

Optical, electrical and mechanical properties, which results with their quantum confinement effects compared with their bulk counter parts. Among various nano semiconductor, zinc oxide (ZnO) nano particles are the most frequently studied [3]. Normal ZnO has band gap of 3.37 ev and high binding energy [1, 2] and high exciting binding energy 60 eV [3] Application uses of nano ZnO include solar energy [3], varistors [4], luminescence [5], photo-catalysis [6], electrostatic coating [7], transparent protection films [8] and chemical sensors [9-16]. In particular, zinc oxide has other applications such as gas sensors, blue lasers, short-wavelength light-emitting devices. ZnO belongs to a group of metal oxides that are characterized by their photo-catalytic and photo-oxidizing ability against chemical and Biological species [16-18]. Therefore, ZnO was recognized for its utility in biological applications as an antibacterial material  $\begin{bmatrix} 2 \\ 7 \\ 8 \\ 18 \\ 19 \end{bmatrix}$  Metal doped ZnO has pharmathotical importance as its show antibacterial activities against microorganisms such staphylococcus and bacillus [3]. Copper doped zinc oxide has photo catalytic and photoluminescence properties [3]. Iron doped zinc oxide has photo catalytic oxidation of dye bearing waste water. We reported in this paper the solubility of nano zinc oxide and nano zinc oxide doped in mixed solvent which has a great importance in many industrial processes as well as laboratory uses. Thermodynamics of nano zinc oxide and nano zinc oxide doped were calculated which help in explanation of the preferential solvation of ions and single ion thermodynamic functions  $\lceil 20-31 \rceil$ .

# 2. EXPERIMENTAL

## 2.1. Materials

All chemical reagents were analytical grade and were used without further purification. The materials which used in our preparations are; Zinc nitrate  $Zn(NO_3).6H_2O$  (99%), zinc acetate  $Zn(CH_3COO)_{2.}2H_2O$ , ammonium carbonates  $(NH_4)_2CO_3.H_2O$ , ammonium hydroxide  $NH_4OH$  (35%), sodium hydroxide NaOH, oxalic acid  $H_2C_2O_4.2H_2O$ , silver nitrate AgNO<sub>3</sub> (99%), copper nitrate Cu(NO<sub>3</sub>)<sub>2.3</sub>H<sub>2</sub>O, ferric nitrate Fe(NO<sub>3</sub>)<sub>3.9</sub>H<sub>2</sub>O, ferric sulphate FeSO<sub>4</sub>·7H<sub>2</sub>O and absolute ethanol (99%) all provided from Adwic. Double distilled water was used throughout all the experiments.

### 2.2. Synthesis of Pure and Dopes ZnO Nanoparticles

 $0.15 \text{ M H}_2\text{C}_2\text{O}_{4.2}\text{H}_2\text{O}$  distilled water solution was slowly dropped into the mixture containing  $0.15 \text{ M H}_2\text{C}_2\text{O}_{4.2}\text{H}_2\text{O}$  and  $2\% \text{ Cu}(\text{NO}_3)_2\cdot 3\text{H}_2\text{O}$  with constant stirring For 15 h. The precipitate obtained was filtered and washed with acetone for at least three times, dried at 120 °C. Finally, the copper doped ZnO sample was ignited at 450 °C for 2 h. The sample denoted as  $Z_{2\text{Cu}}$ . The last procedure was applied to prepare all the other samples:

Z pure,, Z<sub>2Ag</sub>, Z<sub>2Cu</sub>, Z<sub>2Fe</sub>, Z<sub>2Ti</sub> abbreviated to pure ZnO, Ag (2%)-doped ZnO, Cu (2%)-doped ZnO, Fe (2%)-doped ZnO, Ti (2%)-doped ZnO samples, respectively.

# 2.3. Characterization Methods

## 2.3.1. X-Ray Diffraction (XRD)

The crystalline phases for all investigated samples were identified by X-ray diffraction (XRD) using a Diano (made by Diano Corporation, U.S.A.). The patterns were run with Cu-filtered CuK $\alpha$  radiation ( $\lambda = 1.5418$ Å) energized at 45 kV, and 10 m A. The samples were measured at room temperature in the range from  $2\theta = 2$  to 80°. The XRD phases present in the samples were identified with the help of ASTM Powder Data Files.

# 2.3.2. Scanning Electron Microscope (SEM)

Scanning electron microscopy (SEM), JEOL JEM-100CXII was taken to examine the morphology and dimension of the investigated samples using conductive carbon paint.

## 2.4. Preparation of Saturated Solution and Solubility Measurement

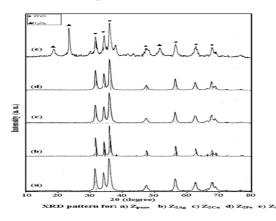
The saturated solution of nano ZnO and nano doped ZnO were prepared by dissolving solid amount in closed test tubes containing 50%DMF &50% DMSO. The tube were placed in water thermostat for three days till equilibrium reached. The solubility of nano zinc oxide and nano zinc oxide doped were measured by tacking 1 ml of each saturated solution putting in a small weighed beaker (10 ml) and evaporated under I.R. lamp till dryness [20, 30-44] and then weighed with average error in weight about 0.0001 g [20, 30-44].

The molal solubility for nano zinc oxide and nano zinc oxide doped were calculated by subtracting the evaporated weights of samples minus the weight of beaker empty. The same procedures repeated at different temperatures.

# 3. RERSULTS AND DISCUSSION


## 3.1. X-Ray Diffraction (XRD)

X-ray diffraction for ZnO and doped ZnO represented in the following Figure. The beaks are similar with slight difference in case of pure ZnO.



## 3.2. Scanning Electron Microscope (SEM)

The SEM image of ZnO and doped ZnO by using scan electron microscope are shown as ZnO in figure (a),  $Z_{2Ag}$  (b),  $Z_{2Ti}$  (c),  $Z_{2Fe}$  (d),  $Z_{2Cu}$  (e). Broken dishes shapes were observed for all.



# 3.3. Gibbs Free Energies of Solvation

The Gibbs free energy of solvation of nano zinc oxide and nano zinc oxide doped were measured in presence of 50% DMSO+50%DMF because the solubility is very small in both pure solvents. The molal solubility ( $S_m$ ) of zinc oxide and zinc oxide doped in 50%DMSO +50%DMF at 293.15, 303.15, 313.15, 323.15K were measured gravimetrically by taking the mean values for at least three readings for each solution. The  $S_m$  values are reported in Tables 1, 2, 3 and 4 at different temperatures. The solubilities and also the thermodynamic parameters for ZnO and its doping metals are greater in the mixture of DMF and DMSO solvents than the individual ones .The free energies for the doping samples decrease in positivity, favor more application can be used with best result in case of ferric sample [44–51].

**Table-1.** Solvation parameters ( $S_{M_s} \log \gamma_{\pm}$ ,  $pK_{sp}$ ), Gibbs free energy of solvation ( $\Delta G$ ) and enthalpies and entropies of solvation parameters and Gibbs free energies for nano zinc oxide and nano zinc oxide doped in 50%DMF and 50% DMSO at 293.15K

Sample	Sм	logγ±	pKsp	ΔG	$\Delta H$	ΤΔS	ΔS
	molality			(kJ/mol)	(kJ/mol)	(kJ/mol	(kJ/mol)
						)	
ZnO	0.1130	-1.354	4.7163	26.473	30.901	4.429	0.0151
ZnO+TiO	0.1244	-1.343	4.6113	25.883			-0.0749
2					3.930	-21.953	
ZnO+Cu <sup>+2</sup>	0.1333	-1.332	4.5266	25.408	18.763	-6.645	-0.0227
ZnO+Fe <sup>+3</sup>	0.1686	-1.263	4.1796	23.460	23.713	0.253	0.0009
ZnO+Ag	0.1348	-1.330	4.5130	25.332	47.480	22.148	0.0756

Molality, g.mole/1000g solvent

Positive enthalpies in all Tables denote that the solvation is endothermic and high heat needed. Adding doping metal decrease the positivity of enthalpies favoring less heat required. In case of  $TiO_2$  giving the least energy needed followed by  $Cu^{+2}$  and  $Fe^{+3}$ .

**Table-2.** Solvation parameters( $S_M, \log \gamma_{\pm}, pK_{sp}$ ), Gibbs free energy of solvation ( $\Delta G$ ) and entropies of solvation parameters and Gibbs free energies for nano zinc oxide and nano zinc oxide doped in 50%DMF and 50% DMSO at 303.15K

Sample	Sм	logγ±	pKsp	ΔG	ΤΔS	ΔS
	molality			(kJ/mol)	(kJ/mol)	(kJ/mol)
ZnO	0.1381	-1.337	4.4823	26.017	4.884	0.0161
ZnO+TiO2	0.1266	-1.353	4.5914	26.651	-22.721	-0.0749
ZnO+Cu <sup>+2</sup>	0.1358	-1.341	4.5048	26.148	-7.385	-0.0244
ZnO+Fe <sup>+3</sup>	0.1181	-1.363	4.6715	27.115	-3.403	-0.0112
ZnO+Ag	0.1372	-1.338	4.4909	26.067	21.413	0.0706

**Table-3.**Solvation parameters( $S_{M_c} \log \gamma_{\pm}, pK_{sp}$ ), Gibbs free energy of solvation ( $\Delta G$ ) and entropies of solvation parameters and Gibbs free energies for nano zinc oxide and nano zinc oxide doped in 50% DMF and 50% DMSO at 313.15K

Sample	Sм	logγ±	pKsp	ΔG	ΤΔS	ΔS
	molality	-		(kJ/mol)	(kJ/mol)	(kJ/mol)
ZnO	0.1523	-1.322	4.3431	26.041	4.860	0.0155
ZnO+TiO2	0.1289	-1.362	4.5689	27.395	-23.465	-0.0749
ZnO+Cu <sup>+2</sup>	0.1497	-1.327	4.3684	26.193	-7.430	-0.0237
ZnO+Fe <sup>+3</sup>	0.1311	-1.359	4.5482	27.271	-3.558	-0.0114
ZnO+Ag	0.1978	-1.207	3.8801	23.265	24.215	0.0773

Sample	molality S	logγ±	pKsp	ΔG	ΤΔS	ΔS
		_		(kJ/mol)	(kJ/mol)	(kJ/mol)
ZnO	0.1669	-1.301	4.1965	25.965	4.936	0.0153
$ZnO+TiO_2$	0.1312	-1.370	4.5461	28.129	-24.199	-0.0749
ZnO+Cu <sup>+2</sup>	0.1640	-1.308	4.2248	26.141	-7.378	-0.0228
ZnO+Fe <sup>+3</sup>	0.1445	-1.348	4.4179	27.335	-3.623	-0.0112
ZnO+Ag	0.2013	-1.207	3.8426	23.775	23.704	0.0734

**Table -4.**Solvation parameters ( $S_M$ ,  $\log \gamma_{\pm}$ ,  $pK_{sp}$ ), Gibbs free energy of solvation ( $\Delta G$ ) and entropies of solvation parameters and Gibbs free energies for nano zinc oxide and nano zinc oxide doped in 50% DMF and 50% DMSO at 323.15K

Also, the activity coefficients were calculated by the use of Debye – Hückel equation (1) [34, 44-48] and their values are given in Tables 1, 2, 3 and 4.

 $\log \gamma_{\pm} = -0.5062 \ x \ (S_m)^{1/2} \eqno(1)$ 

Where, S<sub>m</sub> is the molal solubility.

The solubility product which is the main parameter for evaluating the free energies was calculated by using equation (2) [48-50, 52-58].

$$pK_{sp} = -2 (\log S_m + \log \gamma_+)$$
 (2)

This study uses simple equations for the evaluation of the thermodynamic parameters. Moreover. The transfer Gibbs free energies as another parameter for comparing the thermodynamic parameters were calculated from the values of solubility products and Gibbs free energy in mixed solvents by using equations 4 & 5 giving little significant data.

$$\Delta G = 2.303 \text{ RT } pK_{sp}$$
(3)  
$$\Delta G_t = \Delta G_S - \Delta G_w$$
(4)

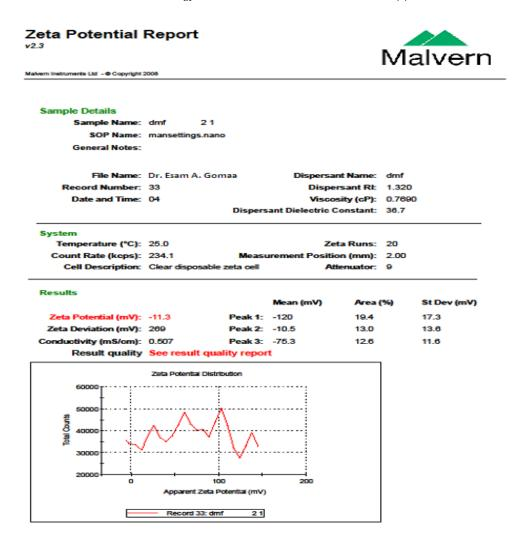
### 3.4. Enthalpies and Entropies of Solvation

This study in one of very few studies which investigated the thermodynamic s for nano particles in solutions. The enthalpies and entropies complete the behaviour of solvent in nano fluid formation. The entropy of solvation of nano ZnO and nano ZnO doped was determined from the slope for each solution percentage of the linear relation between  $\Delta G$  versus T (Table 1). Also, we can determine the enthalpy change ( $\Delta H$ ) at 303.15 K as example, by using equation (5).Positive entropy values indicate that the solvation processes took place [58-79].

 $\Delta G_s = \Delta H_s - T \Delta S_s \tag{5}$ 

# 3.5. Zeta Potential Measurement

The Zeta potential for nano ZnO in pure DMF was measured and found to be -11.3 mv, this low value whether it is positive or negative indicate low solubility of the nano ZnO and moderate association of the particles. The data are given in followed Table. Also low conductivity value 0.50 m s / cm indicate also low ability for ionization in the solvent. Three peaks reported at -120, -10.5 and -75.3 m v as given below.



# 4. CONCLUSION

The paper's primary contribution is finding the solubility decrease with rise of temperature. It was concluded that that both the solubility and free energies decrease with rise of temperature indicating less solubility and more aggregation of the solid materials. The enthalpy and entropy of solvation decrease by doping ZnO with 2% doped substances other than using silver in 50% DMSO-50% DMF solutions. We aim to illustrate the effect of doping metals to nano ZnO to facilitate their applications.

## REFERENCES

[1] M. A. Mousa, W. A. A. Bayoumy, and M. Khairy, "Charaterization and photo-chemical applications of nano-ZnO prepared by wet chemical and thermal decomposition methods," *Materials Research Bulletin*, vol. 48, pp. 4576-4582, 2013.

- [2] A. David, Wright and pamela welbourn, environmental toxicology. UK: Camberidge University Press, 2002.
- [3] F. Zhiyong and J. G. Lu, "Zinc oxide nanostructures: Synthesis and properies," Journal of Nanoscience and Nanotechnology, vol. 5, pp. 1561-1573, 2005.
- [4] W. T. Y. Piscilla, A. B. leung, and M. Y. Kjuisic-Kenneth, "Toxicities of nano zinc oxide to five marine organisms: Influence of aggregate size and ion solublility," *Anal. Bioanal. Chem.*, vol. 396, pp. 609-618, 2010.
- [5] Ren Zhu, Wengui Zhang, and Rusen Yang, "High output piezoelectric nanaogenerator and application," *Science of Advanced Materials*, vol. 4, pp. 798-804, 2012.
- [6] Yang Liu, J.-e. Zhou, Andre Labot, and Michel Persin, "Preparation and characterization of nanozinc oxide," *Journal of Materials Processing Technology*, vol. 189, pp. 379-383, 2007.
- [7] H. R. Ebrahimi and M. Modrek, "Photocatalytic decomposition of methyl red Dye by using nanosized zinc oxide deposited on glass beads in various pH and various atmosphere," *Hindawi Publishing Corporation, Journal of Chemistry, Article ID 151034*, vol. 2013, p. 5, 2013.
- [8] M. M. Abd Elhady, "Preparation and characterization of chitosan/zinc oxide nanoparticles for imparting antimicrobial and UV protection to cotton fabric," *International Journal of Carbohydrate Chemistry, Hindawe Publishing Corporation*, vol. 2012, p. 6, 2012.
- [9] M. Khairy and M. A. Mousa, "Influences of gamma radiation and surfactants on electrical and magnetic properties of Cu0.1Zn0.9Mn2O4 nanopartcles," *International Journal of Materials and Chemistry*, vol. 2, pp. 197-204, 2012.
- [10] M. A. Mousa and M. Khairy, "Electrical and photocatalytica properties of nano Fe0.1Zn0.9Mn2O4 spinel structures," *Science and Technology*, vol. 2, pp. 182-190, 2012.
- [11] Kinleang Khun, H. I. Zafar, M. S. Al Salhi, Muhammad Atif, A. A. Ansavi, and Magnus Willander,
  "Fabrication of well-aligned ZnO nanorods using a composite seed layer of ZnO nanopaticles and chitosan polymer," *Materials*, vol. 6, pp. 4361-4374, 2013.
- [12] A. Narayanaswamy and N. Sivakumar, "Influence of mechanical milling and thermal annealing on electrical and magnetic properties of nanostructureed Ni-Zn and cobalt ferrites," *Bull. Mater. Sci.*, vol. 31, pp. 373-380, 2008.
- [13] D. G. Shchukin and G. B. Sukhorukov, "Nanoparticle synthesis in engineered organic nanoscale reactors," Ad. Mater., vol. 16, pp. 671-682, 2004.
- [14] N. Mott and E. Davis, *Electronic process in non-crystalline materials*. Oxford University Press, 1979.
- [15] K. Raj, B. Moskowitz, and R. Casciari, "Advances in ferrofluid technology," J Mag. Mag. Mater., vol. 149, pp. 174-180, 1995.
- [16] M. Khairy, "Synthesis, characterization and magnetic properties of gamma irradiated and unirradiated magnetic nanopowders," *International Journal of Materials and Chemistry*, vol. 3, pp. 106-111, 2013.
- [17] R. B. Gupta and U. B. Kompella, Nanoparticle technology for drug delivery. New York: Taylor & Francis, 2006.

- [18] H. Osman and M. Khairy, "Optimization of polyester printing with disperse dye Nanoparticles," *Indian Journal of Fibre & Textile Research*, vol. 38, pp. 202-206, 2013.
- [19] E. A. Gomaa, E. M. AbouElleef, and E. H. Mahmoud, "Gibbs free energies for the solvation of KClO3 in DMF-H2O at 301.15 K," *Eur. Chem. Bull.*, vol. 2, pp. 732-735, 2013.
- [20] E. A. Gomaa, "Solubility and solvation parameters of barium sulphate in mixed ethanol-water mixtures at 301.15 K," *International Journal of Materials and Chemistry*, vol. 2, pp. 16-18, 2012.
- [21] E. A. Gomaa and B. M. Al-Jahdali, "Association of Cu(NO3)2 with kryptofix-221 in mixed (MeOH-DMF) solvents at different temperatures," *American Journal of Fluid Dynamics*, vol. 1, pp. 4-8, 2011.
- [22] E. A. Gomaa, "Solvation parameters of lead acetate in mixed, N,N-dimethylformamide-water mixtures at 298.15K," *Analele Universitate din Bucuresti-Chimie*, vol. 19, pp. 45-48, 2010.
- [23] R. L. David, CRC handbook of chemistry and physics, internet version 2005, Boca Raton, Fl, 91st ed., 2005.
- [24] Y. Marcus, Ion properties. New York: Dekker, 1999.
- [25] Y. Marcus, *Solvent mixtures*. New York: Dekker, 2005.
- [26] J. I. Kim and N. Brückl, "On the temperature dependence of solubilities of inert gases from the scaled particle theory," Z. Phys. Chem. NeueFolge, vol. 110, pp. 197-208, 1978.
- [27] G. J. Tawa, I. A. Topol, S. K. Burt, R. A. Caldwell, and A. A. Rashin, "Calculation of the aqueous solvation free energy of the proton," J. Chem. Phys., vol. 109, p. 4852, 1998.
- [28] D. M. Camaioni and C. A. Scherdtfeger, J. Phys. Chem. A., vol. 109, p. 10795, 2005.
- [29] P. K. Casey, J. C. Christopher, and G. T. Donald, "Aqueous solvation free energies of ions and ionwater clusters based on an accurate value for the absolute aqueous solvation free energy of the proton," J. Phys. Chem. B, vol. 110, pp. 16066-16081, 2006.
- [30] C. Shen, R. Hagiwara, T. E. Mallouk, and N. N. Bartlett, "Thermodynamic aspects of the remarkable oxidizing capabilities of fluorine-lewis-fluoroacid mixtures," ACS Symposium, Inorganic Fluorine Chemistry Ser., vol. 555, pp. 26-39, 1994.
- [31] C. P. Kelly, C. T. Cramer, and D. G. Truhlar, "Single-Ion solvation free energies and the normal hydrogen electrode potential in methanol, acetonitrile, and dimethyl sulfoxide," *J. Phys. Chem. B.*, vol. 111, pp. 408-422, 2007.
- [32] E. A. Gomaa, "Molal solubility, dissociation and solvation parameters for saturated benzoic acid solutions in various solvents," *Physics and Chemistry of Liquids*, vol. 50, pp. 279-283, 2012.
- [33] A. Esam and A. Gomaa, "Electrical conductance of Cu(NO3)2 with kryptofix-222 in mixed (MeOH-DMF) solvents at different temperatures," *American Journal of Environmental Engineering*, vol. 2, pp. 54-57, 2012.
- [34] E. A. Gomaa, "Thermodynamic and polarization parameters of dibenzo-18-crown-6 in mixed methanol-water solvents," *American Journal of Polymer Science*, vol. 2, pp. 35-38, 2012.
- [35] E. A. Gomaa, "Solvation parameters for sodium oxalate in mixed ethanol-water solvents at 301.15K," *Eur. Chem. Bull.*, vol. 1, pp. 259-261, 2013.

- [36] E. A. Gomaa and M. A. E. Elsayed, "Thermodynamics of the solvation of lead nitrate in mixed DMF-H2O solvents at 301.15K," *American Chemical Science Journal*, vol. 3, pp. 489-499, 2013.
- [37] E. A. Gomaa and M. A. E. Elsayed, "Thermodynamics of the solvation of potassium thiocyanate in mixed DMF-H2O solvents at 301.15K," *Science and Technology*, vol. 3, pp. 118-122, 2013.
- [38] E. A. Gomaa, M. A. E. Elsayed, and M. G. Abdel Razek, "Thermodynamics of the solvation of CaSO4 in mixed DMF-H2O solvents at 301.15K," *International Research Journal of Pure and Applied Chemistry*, vol. 3, pp. 320-329, 2013.
- [39] E. A. Gomaa, "The microscopic free energies of solvation for K+,Rb+ and Cs+ in mixed DMFAwater solvents at 298.15K," *International Journal of Theoretical and Mathematical Physics*, vol. 3, pp. 151-154, 2013.
- [40] E. A. Gomaa and B. A. Al Jahadali, "Conductometric studies of calcium ions with kryptofix 221 in mixed MeOH-DMF solvents at different temperatures," *Education*, vol. 2, pp. 37-40, 2012.
- [41] E. A. Gomaa, "Molal solubility, dissociation and solvation param-teres for saturated phenylalanine in various solvents at 298.15K," *American Journal of Biochemistry*, vol. 2, pp. 25-28, 2012.
- [42] E. A. Gomaa, "Molal solubility, dissocation, association and solvation parameters for saturated ochlorobenzoic acid in various solvents at 298.15K," *Food and Public Health*, vol. 2, pp. 65-68, 2012.
- [43] E. A. Gomaa, "Ionic Gibbs free energies, enthalpies and entropies of some ions in various solvents," Global Advanced Research Journal of Chemistry and Material Science, vol. 1, pp. 35-38, 2012.
- [44] E. A. Gomaa, "The macroscopic and microscopic free energies of solvation of silver chromate and silver phosphate in some organic solvents at 298.15K," *Frontiers in Science*, vol. 2, pp. 24-27, 2012.
- [45] E. A. Gomaa, M. A. E. Elsayed, E. T. Helmy, and S. M. Defrawy, "Solvent effects on the thermodynamics of solvation of barium diphenylaminesulfonate," *Southern Journal of Chemistry*, vol. 21, pp. 1-10, 2013.
- [46] E. A. Gomaa, H. M. Abu El-Nader, and S. E. Rashed, "Gibbs free energies for interaction of CuCl2 with(E)-1-phenyl-2-92-94-9e0-phenyldiazenyl) Phenylhrazono)-2-(Phenylsulfonyl) ethanone in ethanol at different temperatures," *The International Journal of Engineering and Science, (IJES)*, vol. 3, pp. 64-73, 2014.
- [47] E. A. Gomaa and M. A. E. Elsayed, "Thermodynamics of solvation of barium diphenylaminesulfonate in ethanol-water mixed solvents," *Thermal and Power Engineering*, vol. 3, pp. 222-226, 2014.
- [48] E. A. Gomaa, M. A. E. Elsayed, and E. T. Helmy, "Solvation of oxytetracycline hydrochloride in ethanol-water mixed solvents. Research and reviews," *Journal of Chemistry*, vol. 3, pp. 22-27, 2014.
- [49] E. A. Gomaa, "Dissociation, association and solvation parameters for saturated glycine in various solvents at 298.15K," *Science and Technology*, vol. 3, pp. 123-126, 2013.
- [50] E. A. Gomaa, "Thermodynamics of complex formation between Cu(II) and 4-phenyl-1-diacetyl monooxime-3-thiosemicarbazone in methanol," *Research and Reviews: Journal of Chemistry*, vol. 3, pp. 28-37, 2014.

- [51] E. A. Gomaa, "Theoretical contribution of solvation of AgBr in some organic solvents at 25oC," *Thermochimica Acta*, vol. 128, p. 99, 1988.
- [52] E. A. Gomaa, "Solubility of tetraphenyl derivatives in aqueous-hexamethylphosphortriamide solutions at 25oC," *Indian J.of Tech.*, vol. 24, p. 725, 1986.
- [53] E. A. Gomaa, "Transfer free energies of ions from water to N,N,-dimethylformamide and its aqueous mixtures based on Ph4AsBPh4 and Ph4SbBPh4 assumptions," *Thermochimica Acta*, vol. 142, p. 19, 1989.
- [54] E. A. Gomaa, "Solvation free energies of K+,Rb+ and Cs+ ions in methanol-DMF mixtures," Croatica Chimica Acta, vol. 62, p. 475, 1989.
- [55] E. A. Gomaa, "Single ion free energies of some monovalent ions in mixed dimethylacetamide using the asymmetric Ph4AsBPh4 assumption," *Thermochimica Acta*, vol. 147, p. 313, 1989.
- [56] E. A. Gomaa, A. M. Shallapy, and M. N. H. Moussa, "Solute –solvent interaction of phenylalanine in various organic solvents," *J.Indian Chem. Soc.*, vol. 68, p. 339, 1991.
- [57] H. M. Abu El-Nader and E. A. Gomaa, "Solvation of AgCl in mixed water-DMF solvents," Mansoura Science Bulletin. (A Chem). vol. 23, p. 1, 1996.
- [58] I. Kim, A. Cecal, H. J. Born, and E. A. Gomaa, "Preferential solvation of single ion: A critical study of the Ph4AsBPh4 assumption for single ion thermodynamics in mixed aqueous-acetonitrile and aqueous-dimethyl formamide solvents," Z. Physik Chemic, Neue Folge, vol. 110, p. 209, 1978.
- [59] J. I. Kim and E. A. Gomaa, "Preferential solvation of single ion: The Ph4AsPh4B assumption for single ion thermodynamics in mixed dimethylsulphoxide-water solvents," *Bull. Soci. Chim. Belg.*, vol. 90, p. 391, 1981.
- [60] E. A. Gomaa, A. A. El-Khouly, and M. Mousa, "Association of salicylic acid in acetonitrile water media," *Indian Journal of Chemistry*, vol. 23, p. 1033, 1984.
- [61] E. A. Gomaa, M. A. Mousa, and A. A. El-Khouly, "Gibbs free energies of solute-solvent interactions for salicylic,sulphosalicylic and sulphanilic acids in various solvents," *Thermochimica Acta*, vol. 86, p. 351, 1985.
- [62] E. A. Gomaa, M. A. Mousa, and A. A. El-Khouly, "Association, dissociation and hydrogen bonding of salicylic acid in water-N,N-dimethylformamide mixtures," *Thermochimica Acta*, vol. 89, p. 133, 1985.
- [63] E. A. Gomaa, "Single ion thermodynamics for Cl-, Br-, I-, Ph4B-, K+, Rb+Cs+ and Ph4As+ in mixed hexamethylphosphortriamide-water solvents," *Thermochimica Acta*, vol. 91, p. 235, 1985.
- [64] E. A. Gomaa, "Study of Ph4SbBPh4 assumption for single ion free energies in some organic solvents," *Thermochimica Acta*, vol. 140, p. 7, 1989.
- [65] E. A. Gomaa, "Study of the asymmetric Ph4AsBPh4 assumption for the evaluation of single ion free energies in mixed N-methylpyrrolidone-water solvents," *Bull.Soc.Chim.Fr.*, vol. 5, p. 620, 1989.
- [66] E. A. Gomaa, "Preferential solvation of Ph4AsBPh4 and Ph4SbBPh4 in mixed DMSO/DMF solvents," *Bull.Soc.Chim.Fr.*, vol. 5, p. 623, 1989.

- [67] E. A. Gomaa, "Free energies of transfer for some monovalent ions and Ph4SbBPh4 from water to acetonitrile-water mixtures using the asymmetric Ph4AsBPh4 assumption," *Thermochimica Acta*, vol. 152, p. 371, 1989.
- [68] E. A. Gomaa, "The polarographic electroreduction of uranyl ion in arsenic acid solution, Monatishehefte für chemie, 1988, 119: 287. Solvents," *Thermochimica Acta*, vol. 156, p. 91, 1989.
- [69] I. S. Shehatta, A. H. El-Askalany, and E. A. Gomaa, "Thermodynamic parameters of transfer and solution of oxalic acid in dimethylsulphoxide-water media," *Thermochimica Acta*, vol. 219, p. 65, 1993.
- [70] E. A. Gomaa and G. Begheit, "Polarographic and conductometric studies of uranyl ion in sulphuric acid-ethanol media," *Asian Journal of Chemistry*, vol. 2, p. 444, 1990.
- [71] M. A. Hamada, E. A. Gomaa, and N. A. El-Shishtawi, "Optomechanical properties of 10% PVA in presence of CoCl2 and 44% ethanol-water composition," *International Journal of Optoelectronic Energineering*, vol. 1, pp. 1-3, 2012.
- [72] A. A. El-Khouly, E. A. Gomaa, and S. E. Salem, "Conductometric study of complex formation between 2,3 -pyrazine dicarboxylic acid and some transition metal ions in methanol," *Southern Brazilian Journal of Chemistry*, vol. 20, pp. 43-50, 2012.
- [73] E. A. Gomaa and B. A. M. Al –Jahdali, "Electrical conductance of Cu(NO3)2 with kryptofix-222 in mixed (MeOH-DMF) solvents at different temperatures," *American Journal of Environmental Engineering*, vol. 2, pp. 6-12, 2012.
- [74] E. A. Gomaa, A. H. El-Askalany, and M. N. H. Moussa, "Polarographic electroreduction of uranyl on in glycine, Dl-Aspartic acid and phenylalanine," *Asian Journal of Chemistry*, vol. 4, p. 553, 1992.
- [75] E. A. Gomaa, "Application of the scaled particle theory for the solvation of silver tetraphenyl boride in dimethylformamide-water mixtures at 298.15K," *Journal of King Saud University*, vol. 3, p. 69, 1991.
- [76] E. A. Gomaa, "Excess volumes aand exess dielectric constant of the mixed solvents: MeOH-DMF,MeOH-DMSO,DMSO-DMF," *Oriental Journal of Chemistry*, vol. 6, p. 12, 1990.
- [77] E. A. Gomaa, M. A. Hamada, and R. Galal, "Apparent molal volumes of sodium fluoride in mixed aqueous-ethanol solvents," *Avances En Quimica*, vol. 5, pp. 117-121, 2010.
- [78] N. A. El-Shishtawi, M. A. Hamada, E. A. Gomaa, and A. Esam, "Influence of permanent magnet on the association constants of FeCl3+10% PVA in 50% ethanol-water solutions ,conducometrically at 298.15K," *Physical Chemistry*, vol. 1, pp. 14-16, 2011.
- [79] E. A. Gomaa and B. A. M. Al Jahdali, "Condutometric studies of ionic association of divalent electrolyte Cu(NO3)2 with kryptofix-22 in mixed MeOH-DMF solutions at different temperatures," *American Journal of Condensed Matter Physics*, vol. 2, pp. 16-21, 2012.

Views and opinions expressed in this article are the views and opinions of the author(s), Asian Journal of Energy Transformation and Conservation shall not be responsible or answerable for any loss, damage or liability etc. caused in relation to/arising out of the use of the content.